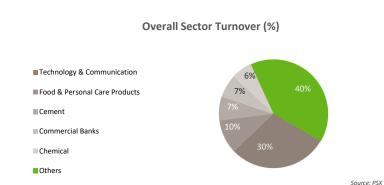
MARKET WRAP



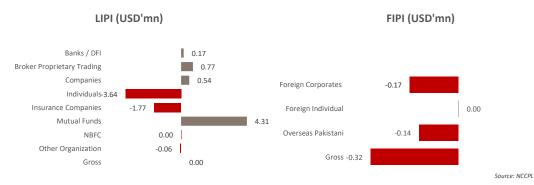
KSE-100 Index		KSE-All Index		KSE-30 Index		KMI-30 Index		KMI-All Index		
25	59 mn	▲ 0.43%	473 mn	▲ 0.64%	150 mn	▲ 0.01%	162 mn	▲ 0.92%	302 mn	▲ 0.88%
8	6,205.66	365.32	55,292.64	350.98	27,236.19	2.03	130,556.7	1,196.38	37,681.19	328.43

Market Summary

The stock market on Wednesday remained volatile throughout the day and concluded the session in the green zone amid investors' optimism for the ongoing Shanghai Cooperation Organisation (SCO) summit. The Benchmark KSE-100 index made an intra-day high and low at 86,513.46 (673.12 points) and 85,948.05 (107.71 points) respectively while closed at 86,205.66 by gaining 365.32 points. PKR in today's interbank depreciated by Rs 0.1 against USD and closed at Rs277.8423. The value of shares traded during the day was Rs26.931 billion. Market capitalization stood at around Rs11.267 trillion. Overall, trading volumes for the day increased to 473.40 million shares compared with Tuesday's tally of 421.97 million. SEARL was the volume leader with 26 million shares, gaining Rs5.29 to close at Rs63.32. It was followed by HUBC with 24.3 million shares, gaining Rs2.9 to close at Rs101.73 and HUMNL with 22.6 million shares, gaining Rs0.14 to close at Rs14.24.







Abbasi and Company (Private) Limited

PORTFOLIO INVESTMENTS (SECTOR WISE)



(USD' mn)

		Cement	Banks	Fertilizer	Food	E&P	омс	Power	Tech	Textile	Others	Gross
	Banks / DFI	0.00	0.27	-0.31	0.05	0.67	-0.43	0.34	-0.45	0.10	-0.07	0.17
	Broker Proprietary Trading	-0.07	-0.15	-0.08	0.06	-0.05	-0.02	-0.12	0.16	0.05	0.39	0.18
	Companies	0.13	0.49	0.03	-0.02	0.05	-0.01	-0.11	-0.11 0.03 0.10 0. -0.56 0.17 -0.78 -1. -0.36 -0.04 0.53 -1.	0.45	1.13	
LIPI	Individuals	-0.75	-0.28	-0.32	-0.13	0.12	0.35	-0.56	0.17	-0.78	-1.46	-3.64
Portfolio	Insurance Companies	-0.92	0.10	0.69	-0.63	0.03	-0.02	-0.36	-0.04	0.53	-1.15	-1.77
	Mutual Funds	1.42	-0.67	-0.13	0.65	-0.35	0.36	0.69	-0.03	0.03	2.34	4.31
	NBFC	-0.01	-0.01	-	0.00	-0.01	0.00	0.01	0.00	0.00	0.00	-0.00
	Other Organization	-0.00	0.02	-0.00	-	-0.00	0.02	0.00	0.00	0.00	-0.10	-0.06
	LIPI Total	-0.20	-0.23	-0.12	-0.02	0.46	0.24	-0.09	-0.16	0.03	0.40	0.32

(USD' mn)

		Cement	Banks	Fertilizer	Food	E&P	ОМС	Power	Tech	Textile	Others	Gross
	Foreign Corporates	0.08	0.15	-0.14	-	-0.07	-0.15	-0.00	0.03	-	-0.07	-0.17
FIPI Portfolio	Foreign Individual	-0.00	-	-	-	-	-	-	0.00	-	0.00	0.00
FOILIOIIO	Overseas Pakistani	0.13	0.08	0.27	0.02	-0.39	-0.10	0.09	0.13	-0.03	-0.34	-0.14
	Total	0.20	0.23	0.12	0.02	-0.46	-0.24	0.09	0.16	-0.03	-0.40	-0.32

Source: NCCPL

Abbasi and Company (Private) Limited

INSIDER TRANSACTIONS



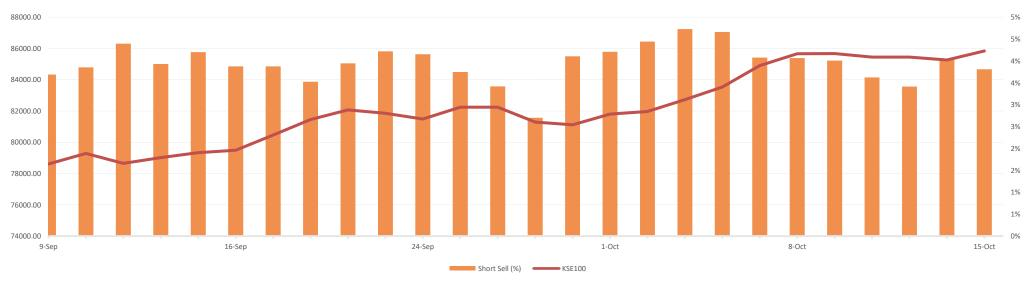
Sr. No.	Transaction Date	Symbol	Insider Name	Designation	Buy	Sell	Avg. Rate	Net Shares	Net Value
1	15/Oct/24	SGPL	Sohail Ahmed	Executive Director	-	1,797	8.83	-1,797	-15,833
2	15/Oct/24	ILP	Fehmida Jahan Zeb	Spouse	-	1,002,158	74.30	-1,002,158	-73,929,680
3	14/Oct/24	LSEVL	Muhammad Usman	Senior Management	1,000	-	7.51	1,000	7,510

Abbasi and Company (Private) Limited

FUTURES OPEN INTEREST



KSE-100 VS % Short Sell Of Total Open Interest



Tuesday, October 15, 2024

Top 10 Short Sold Scrips	Short Sell Volume ('000)	% Of Open Interest	% Of Free Float	Last Day Short Sell Vol. ('000)	Change (%)
ATRL-OCTB	528	43.77%	1.24%	268	97.0% 🛦
GHNI-OCT	395	40.38%	2.65%	260	51.9% ▲
FFBL-OCT	711	36.81%	0.16%	703	-
FFC-OCTB	274	30.04%	0.04%	255	7.3% ▲
HUMNL-OCT	1,264	26.81%	0.22%	1,265	0.1% ▼
DGKC-OCT	1,427	22.28%	0.65%	1,819	21.5% ▼
GATM-OCT	164	21.51%	0.09%	168	2.1% ▼
NRL-OCT	319	19.70%	1.21%	388	17.8% ▼
SNGP-OCTB	171	12.84%	0.06%	182	6.2% ▼
SAZEW-OCTB	206	12.32%	0.97%	217	5.2% ▼

DISCLAIMER

This report has been prepared by Abbasi & Company (Private) Limited and is provided for information purposes only. Under no circumstances, this is to be used or considered as an offer to sell or solicitation of any offer to buy. While reasonable care has been taken to ensure that the information contained therein is not untrue or misleading at the time of publication, we make no representation as to its accuracy or completeness and it should not be relied upon as such. From time to time, Abbasi & Company (Private) Limited and or any of its officers or directors may, as permitted by applicable laws, have a position, or otherwise be interested in any transaction, in any securities directly or indirectly subject of this report. This report is provided only for the information of professional advisers who are expected to make their own investment decisions without undue reliance on this report. Investments in capital markets are subject to market risk and Abbasi & Company (Private) Limited accepts no responsibility whatsoever for any direct or indirectly subject or new position, and needs of investors, who should seek further professional advice or rely upon their own judgment and account of the investment objectives, financial situation, and needs of investors, who should seek further professional advice or rely upon their own judgment and account of the investment objectives, financial situation, and needs of investors, who should seek further professional advice or rely upon their own judgment and account of the investment objectives, financial situation, and needs of investors, who should seek further professional advice or rely upon their own judgment and account of the investment objectives, financial situation, and needs of investors, who should seek further professional advice or rely upon their own judgment and account of the investment objectives, financial situation, and needs of investors, who should seek further professional advice or rely upon their own judgment and account of their report acceptation

VALIDITY OF THE PUBLICATION OR REPORT

The information may be subject to change without notice, its accuracy is not guaranteed, it may be incomplete or condensed and it may not contain all material information concerning the company, jurisdiction or financial instruments referred to in this report. The valuations, opinions, estimates, forecasts, ratings or risk assessments herein constitutes a judgment as of the date of this report and were based upon several estimates and assumptions and are inherently subject to significant uncertainties and contingencies. It can be expected that one or more of the estimates on which the valuations, opinions, estimates, forecasts, ratings or risk assessments were based will not materialize or will vary significantly from actual results. Therefore, the inclusion of the valuations, opinions, estimates, forecasts, ratings or risk assessments described herein is not to be relied upon as a representation and/or warranty by Abbasi & Company (Private) Limited and/or its other associated and affiliated companies, that:

- I. Such valuations, opinions, estimates, forecasts, ratings or risk assessments or their underlying assumptions will be achieved, and
- II. There is any assurance that future results or events will be consistent with any such valuations, opinions, estimates, forecasts, ratings or risk assessments stated therein

DEFINITION OF TERMS

TP	Target Price	DDM	Dividend Discount Model	FCF	Free Cash Flows
FCFE	Free Cash Flows to Equity	FCFF	Free Cash Flows to Firm	DCF	Discounted Cash Flows
PE	Price to Earnings Ratio	PB	Price to Book Ratio	BVPS	Book Value Per Share
EPS	Earnings Per Share	DPS	Dividend Per Share	ROE	Return of Equity
ROA	Return on Assets	SOTP	Sum of the Parts	JPB	Justified Price to Book

Ratings are updated to account for any development impacting the economy/sector/company, changes in analysts' assumptions or a combination of these factors.

VALUATION METHODOLOGY

To arrive at our Target Price, Abbasi & Company (Private) Limited uses different valuation methods which include:

- I. Discounted Cash Flow Model
- II. Dividend Discount Model
- III. Relative Valuation Model
- IV. Sum of Parts Valuation

PREPARED BY

Muhammad Rashid Nawaz Phone: (+92) 42 38302028

Ext: 116

Email: haroon@abbasiandcompany.com

RESEARCH DEPARTMENT

6 - Shadman, Lahore Phone: (+92) 42 38302028; Ext: 116, 117 Email: research@abbasiandcompany.com web: www.abbasiandcompany.com

HEAD OFFICE

6 - Shadman, Lahore Phone: (+92) 42 38302028

 $\label{lem:company:com} \begin{tabular}{ll} Email: support@abbasiandcompany.com \\ web: www.abbasiandcompany.com \\ \end{tabular}$